

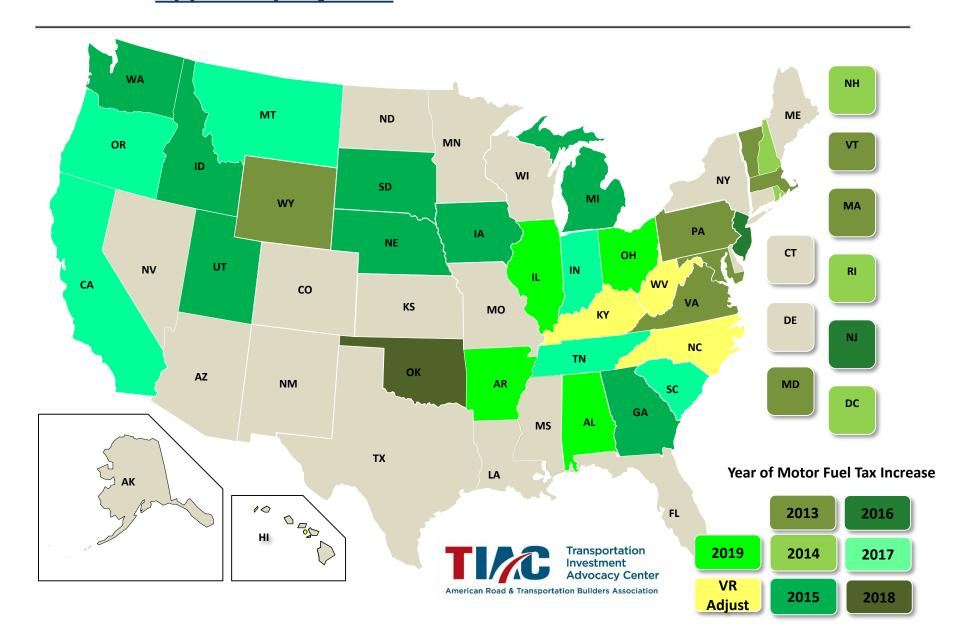
# www.transportationinvestment.org



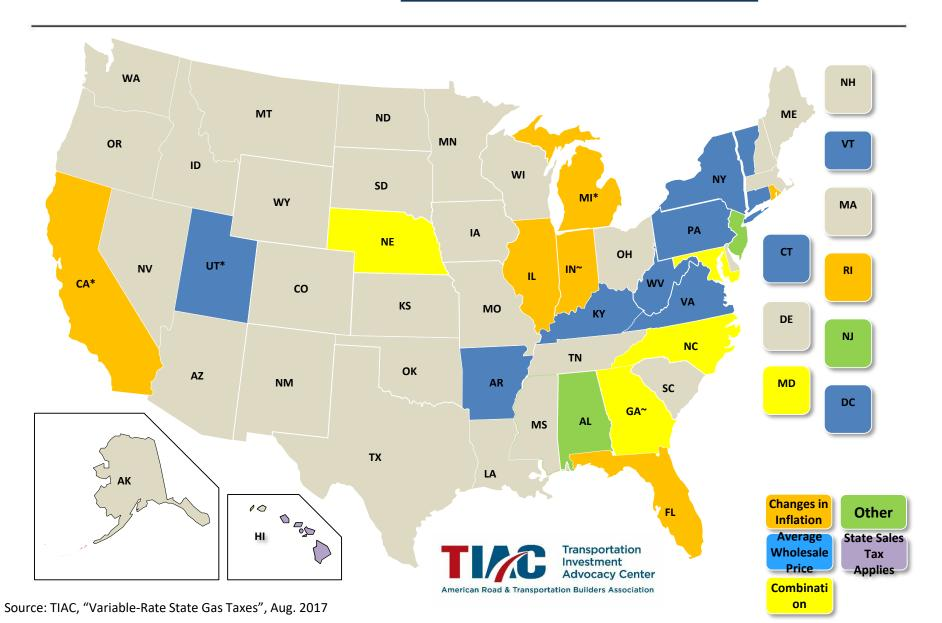
**American Road & Transportation Builders Association** 



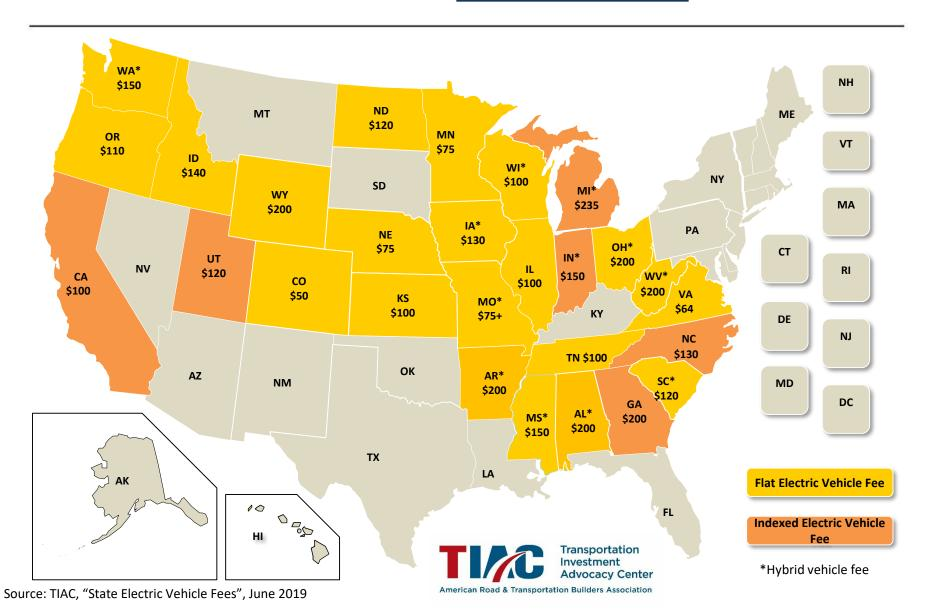
### 31 States Approved/Adjusted State Motor Fuel Tax Increases 2013-2019



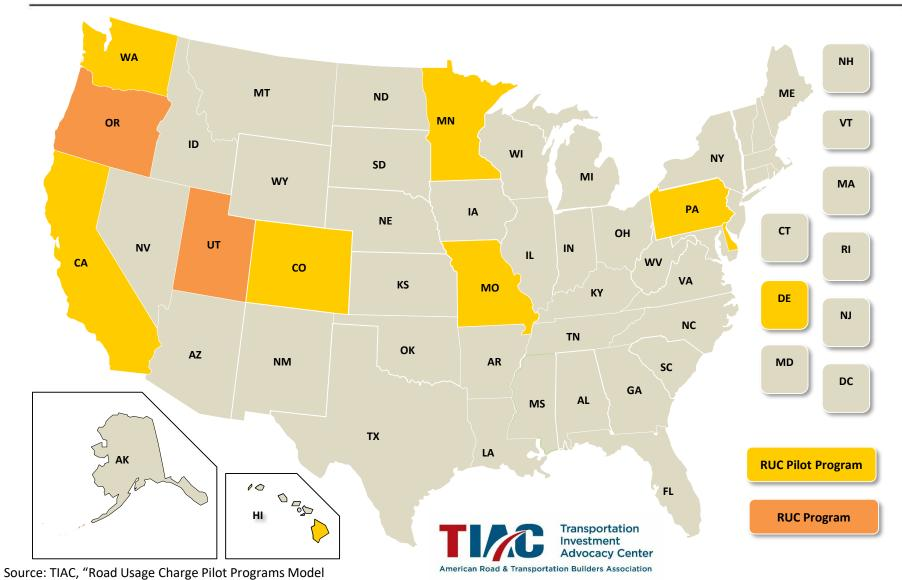
### 22 States + DC Use Variable-Rate State Gas Taxes



# 27 States Have an Electric Vehicle Fee

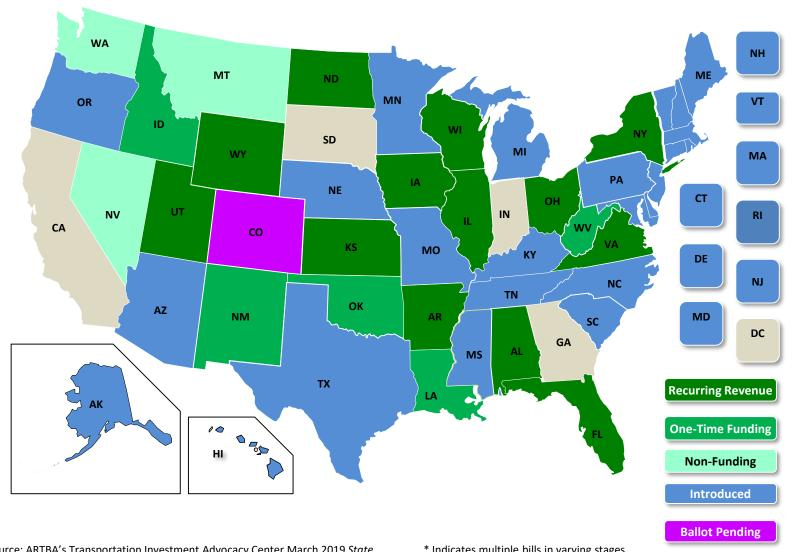


### **10 Road Usage Charge Programs & Pilots**



Source: TIAC, "Road Usage Charge Pilot Programs Mode Language". July 2019.

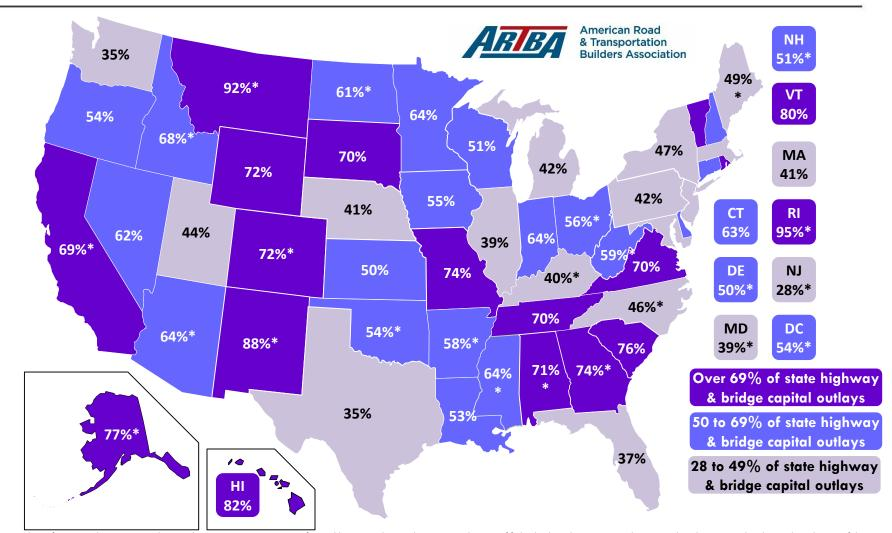
## 2019: 300+ Transportation Funding-Related Bills in 46 States To-Date



Source: ARTBA's Transportation Investment Advocacy Center March 2019 State Funding Initiatives Report.

\* Indicates multiple bills in varying stages.

# Federal funds, on average, provide 51% of annual state DOT capital outlays for highway & bridge projects



Source: ARTBA analysis of FHWA Highway Statistics data, total ten year average 2007-2016 from tables SF-1 and SF-2. The percent is the ratio of federal aid reimbursements to the state and total state capital outlays and is indicative of the importance of the federal aid program to state capital spending for highways and bridges. Does not include local capital spending. Federal highway reimbursements are primarily used for capital outlays, including construction, right of way and engineering, but are also used for debt service for GARVEE bonds.

<sup>\*</sup> States that have issued GARVEE bonds before 2014.

<sup>© 2018</sup> ARTBA. All rights reserved. No part of this document may be reproduced or transmitted in any form or by any means, electronic, mechanical, photocopying, recording, or otherwise, without prior written permission of ARTBA.





Carolyn Kramer

Director, ARTBA-TIAC

American Road & Transportation Builders Association

ckramer@artba.org

202-289-4434